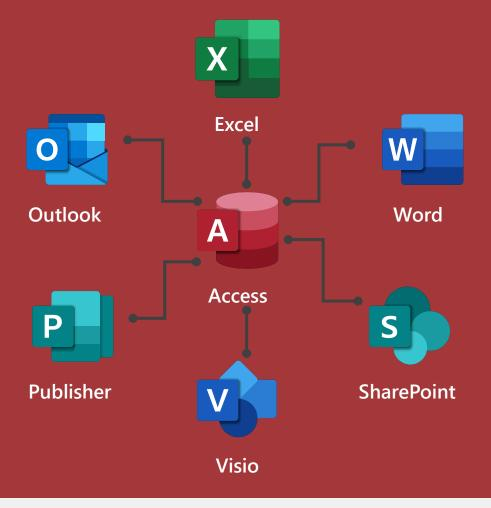


# Ways Access integrates with Office 365

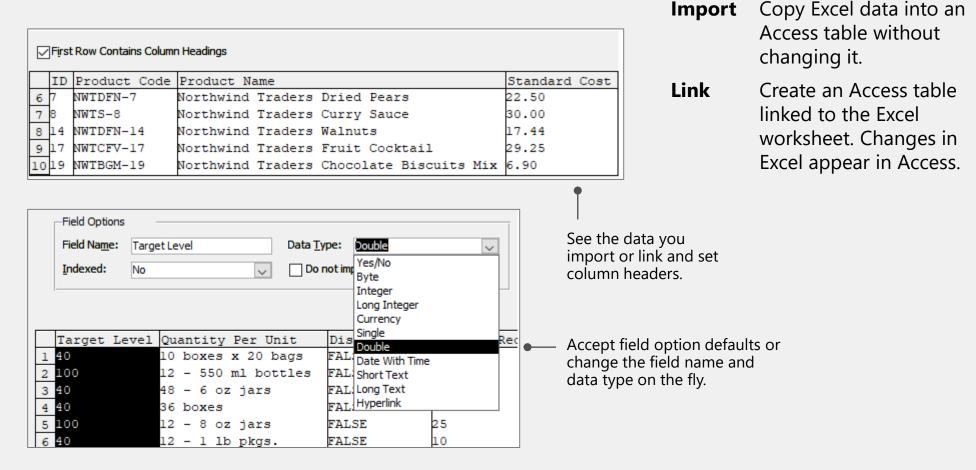


### Access is an integral part of Office 365

- Expand the scope of your Access solutions.
- Import, link, move, and export data.
- Leverage other Office 365 apps.
- Combine apps and data in useful and creative ways.

### Using Access with Excel: Import and Link

#### Use Import/Link spreadsheet wizard to easily connect to data



- You receive Excel data you want to merge with an Access database.
- You want to streamline the import process by scheduling it once a week.
- You frequently update Excel data but need the data consistency of a relational database.

### Using Access with Excel: Export

#### Export a table, query, form, or report

Open the destination file after the export operation is complete. Select this option to view the results of the export operation. This option is available only when you export formatted data.
uata.
Export only the selected records.
Select this option to export only the selected records. This option is only available when you export formatted data and have records selected.

**Export** Creates a copy of the Access data in Excel.

#### Export data as formatted or unformatted

Data Type	Unformatted example	Formatted example
Rich text	Uneasy lies the head that wears the crown.	Uneasy lies the head that wears the crown.
Lookup	23 (the ID value)	Mint cookies (The Looked up value)
Hyperlink	Bing#www.bing.com#	Bing

- Your department uses Access and Excel; you store data in Access, but you export to Excel to analyze data.
- You often copy Access data into Excel, but you want to automate this process to be more productive.
- A subset of your access data needs Excel features, such as PivotTables and Solver.

## Using Access with Word: Mail Merge

What A way to batch letters,is Mail labels, and envelopesMerge? identical in content except for personalized parts.

#### What are the basic steps?

- 1. Open a document.
- 2. Select recipients.
- 3. Fine-tune the list.—
- 4. Write the letter.
- 5. Add address block.-
- 6. Preview the mail merge.

#### Step 3: Fine-tune the list

	Last name 🚽	First name 🛛 🚽	Address 👻	City 🔶	State 🚽	Zip 🚽
<b>V</b>	Solomon	Eric	15 Oak Ave.	Seattle	WA	97803
	Reed	Christopher	23 Main St.	Portland	OR	12345
<b>V</b>	Ross	Henry	100 Broadway Blvd.	Vancouver	WA	45678
<b>v</b>	Evans	Jamie	18 East St.	Bellevue	WA	23232
<b>V</b>	Gonzales	Aaron	78 Western Ave.	San Jose	CA	10987
<b>V</b>	Richardson	Tomas	235 Spruce Way	Sonoma	CA	34512
<b>V</b>	Rodriguez	Amber	3456 Cedar Dr.	Boise	ID	87654
	Henderson	Felix	1 Bamboo Terrace	Butte	MT	9876
~	Sullivan	Maria	45 Bush Lane	Sun Valley	ID	12124
<b>~</b>	Stuart	Brandon	236 Daisy Ave.	lssaquah	WA	45458

#### Step 4: Write the letter

Contoso 234 Bicycle Drive Wheeling WV, 45456	
«AddressBlock»	
<b>U</b>	sories and you are exclusively invited to our onlir give you reduced prices. Please attend our site a
Contoso sales	
Step 5: Add address block	Here is a preview from your recipient list:
nventory records and	Brandon Stuart 236 Daisy Ave.

Issaguah, WA 45458

**Note** You can merge any data, such as inventory records and tasks. You can also do a mail merge between Access and Publisher.

### Using Access with SharePoint: Import, Link, Move, and Export

#### **Export Access data to SharePoint**

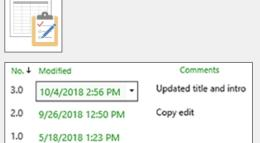
ID 🗸	Product Code $\smallsetminus$	Product Name $\searrow$	List Price $\checkmark$	Reorder $\smallsetminus$	Create a SharePoint list view for easy web access
Category :	Canned Meat (3)				
14	NWTCM-40	Crab Meat	\$18.40	30	
41	NWTCM-95	Tuna Fish	\$2.00	30	<ul> <li>Make a grouped view</li> </ul>
42	NWTCM-96	Smoked Salmon	\$4.00	30	
			Average \$8.13		Display the average List Price
Category :	Cereal (2)				
29	NWTC-82	Granola	\$4.00	20	
43	NWTC-82	Hot Cereal	\$5.00	50	
			Average <b>\$4.50</b>		

- Import Copy a SharePoint contacts or issues list into Access.
- Link Your department uses a SharePoint list linked to Access to use an Access split form.
- Move Create a backend of SharePoint lists but keep the Access front-end.
- **Export** Periodically export results of a query to a team site.

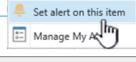
### Advantages of combining data between Access and SharePoint

Feature	Description	Examp
Issue Tracking	Use Access Issue Tracking template that interacts with SharePoint Issue Tracking list	
Change history	View historical changes made to a field in SharePoint and Access	No. ↓         Modif           3.0         10/4/           2.0         9/26/           1.0         5/18/
Work offline	Work in Access when SharePoint unavailable. Synchronize changes/resolve conflicts when SharePoint available.	Title Contoso 2 Contoso 1
Get alerts	Know when changes are made to values from email or text messages.	🐥 Set
Mobile	Use a cell phone to view list items and do light editing.	iOS
Power Automate	Set up a SharePoint linked list with an approval request or push notification.	S >
Power Apps	Customize a linked list form as a quick solution.	SimpleA <sub>j</sub> <sub>Vanilla</sub>

#### ple

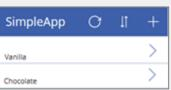


Title	Created	Modified	Content Type
Contoso 2	9/21/2017 12:59	9/25/2017 15:29	ltem
Contoso 1	9/21/2017 12:59		ltem

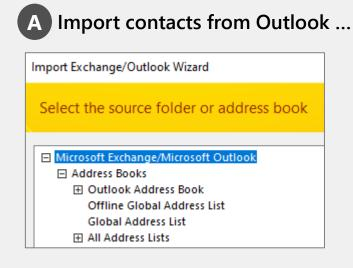




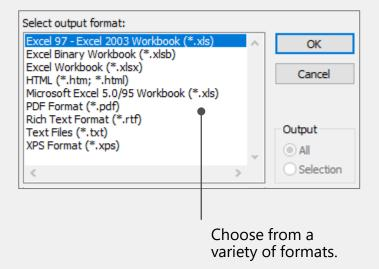
Send approval email when a new item is added



### Using Access with Outlook



#### Attach an Access object to an email message



#### B ... and create a query of top customers.

Top Customers	×			
Last Name 🕞	First Nar 👻	Job Title 🛛 👻	Address 👻	City 🖓
Bedecs	Anna	Owner	123 1st St.	Seattle
Axen	Thomas	Purchasing Rep	123 3rd St.	Los Angelas
Andersen	Elizabeth	Purchasing Rep	123 8th St.	Portland
Mortensen	Sven	Purchasing Mgr	123 9th St.	Salt Lake City
Edwards	John	Purchasing Mgr	123 12th St.	Las Vegas
Goldschmidt	Daniel	Purchasing Rep	456 16th St.	San Francisco
Bagel	JP	Owner	456 17th St.	Seattle
Eggerer	Alexander	Accounting	789 19th St.	Los Angelas
Entin	Michael	Purchasing Mgr	789 23th St.	Portland
Hasselberg	Jonas	Owner	789 24th St.	Salt Lake City
Toh	Karen	Purchasing Mgr	789 27th St.	Las Vegas

## Using Access with Outlook (continued)



Schedule an import or export specification...

Create an Outlook Task.

If you regularly repeat this saved operation, you can create an Outlook task
Create Outlook Task



### ...and make it a recurring task

File Tas	k Insert Fo	rmat Text Re	view Help 🛛 🖓 Tell m	ie what you war
Save & Delete Close	Forward OneNote	Task Details	Mark Assign Send Status Complete Task Report	Recurrence
A	ctions	Show	Manage Task	Recurrence
Subject	Import-Products			Recurrence Schedule this
Start date	None	5tatus	Not Started	regularly.
Due date	None	Priority	Normal 🔻 % Complet	e 0% 🌲
			t Access group to perform the st rt\Infographic3\ImportExportE	

- Streamline import and export operations you regularly use in Access.
- Automate operations without macros or code.
- Keep track of operations with other daily tasks.

### Using Access Forms and Reports with Office objects

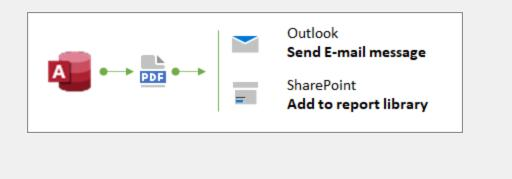
#### To enhance a form, add an attachment control to contain documents, worksheets, slides, and pictures

Product Details Order/Pu	rchase History				
Product ID Name Product Code Category Supplier Quantity Per Unit	Northwind Traders Chai NWTB-1 Beverages 10 boxes x 20 bags	1Standard CostList PriceReorder LevelTarget LevelDefault Reorder QuantityDiscontinued	\$13.50 \$18.00 10 40 10	]	
Description		Attachments          Attachments         Attachments (Double-click to open)         ① AccessInfographic3.pptx         ① Products.xlsx         ① RedCheckMark.png         ① StandardReply.docx	Add <u>R</u> emove <u>O</u> pen <u>S</u> ave As Sa <u>v</u> e All	_	<ul> <li>Add an Attachment control to a form or report.</li> <li>Add and manage several attachments at once.</li> <li>Open the attached file from the form.</li> </ul>

**Note** Many image types are supported, some are automatically compressed, but some files are blocked for security reasons (.vbs, .bat, .com, and so on).

### **Distributing Access reports**

#### Email PDF reports to users and export them to SharePoint



**Tip** Add a time stamp to a report so people know when data was captured.

Include Date	
Tuesday, November 12, 20 12-Nov-19	19
0 11/12/2019	
Include Time	
• 9:32:59 AM	
9:32 AM	
O 9:32	
Sample:	
Tuesday, November 12, 2019 9:32:59 AM	

#### Case in point

- Create a static report of data at a certain moment in time, such as daily, weekly, or monthly.
- Establish a single point of truth to make good business decisions.
- Help information workers answer questions, find alternatives, determine best plans, evaluate risks, and improve quality.

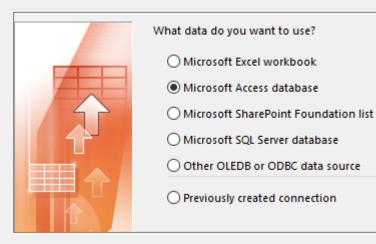
#### Did you know?

A SharePoint document library can effectively act as a report center:

- PDF files can open in Adobe Acrobat reader for easy reading, paging, searching, and printing.
- Libraries can have custom views tailored to different types of users.
- Automation can be used to maintain and organize reports.

### Using Access as a data source in Visio

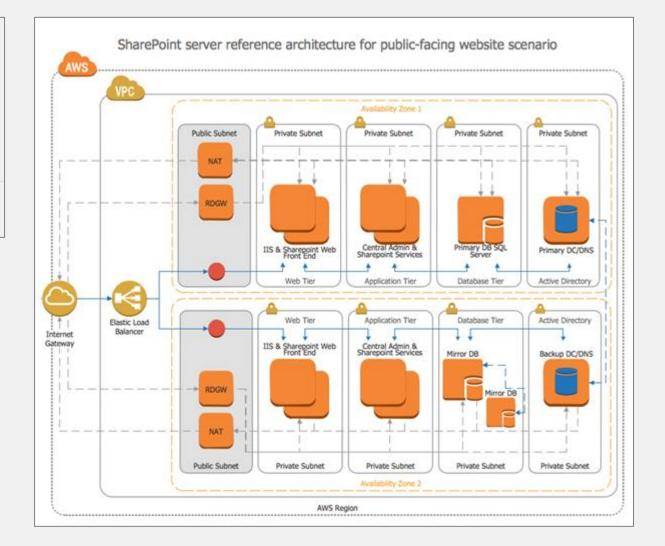
#### Select Access as your data source



#### Map the data to a data graphic

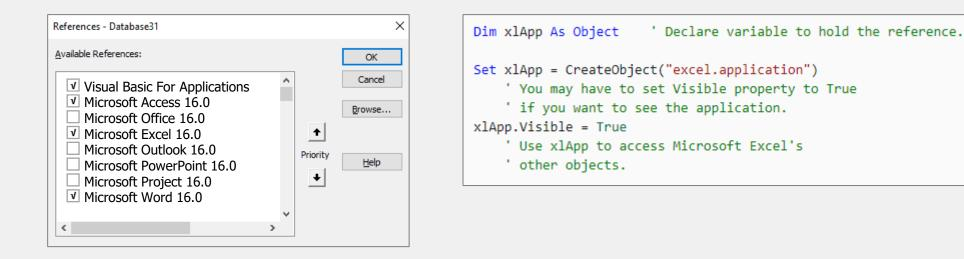
Data <u>f</u> ield:	Location		$\sim$
Displayed as:	Icon Set		$\sim$
<u>S</u> tyle:	🛛 🖉 🥃		~
Rules for showing	) each icon		
Rules for showing		equals	~
_	1	equals equals	~

#### Create a diagram based on Access data and using data graphics



## Using Access VBA to reference Office Object Libraries

#### Developers can enhance their solution, by referencing other Office Object models



#### Case in point

- Use an Excel financial function not available in Access, such as the Treasury bill functions (TBILLEQ, TBILLPRICE, TBILLYIELD).
- Leverage a company-standard Word template to create an Access report.
- Integrate and control a PowerPoint presentation into a form.

**Note** By using the **References** dialog box, you can add other kinds of references such as ActiveX controls, Type Libraries, and Executable files. You can also add Office ActiveX controls to forms and reports.

### Resources

#### Excel

Import or link to data in an Excel workbook ImportExportSpreadsheet Macro Export data to Excel ExportWithFormatting Macro Action

#### Word

Use mail merge to send Access data to Word Use mail merge for email, letters, labels, envelopes Create a sheet of nametags or address labels Create mailing labels in Access Export Access data to a Word document Use a table or query as a mail-merge data source

#### SharePoint

Import, link, or move data to SharePoint Export a table or query to a SharePoint site ImportSharePointList Macro Action ExportWithFormatting Macro Action

#### Outlook

Import or link contacts from Outlook address book Export contacts to an Outlook address book EMailDatabaseObject Macro Action Schedule an import or export specification Attach an Access object to an email message

#### **Office objects**

Attach files/graphics to records in your database Introduction to controls

#### VBA

Introduction to Access programming Getting started with VBA in Office References dialog box Check or add an object library reference

#### Access as a data source

Office data connections overview Create, connections to external data in Excel Use the Data Connection Wizard with Publisher Use the Data Connection Wizard with Visio Use the Data Connection Wizard with Word

### For more information, see

support.office.com/access